Central University of Punjab, Bathinda



M.Sc. Botany

Batch: 2023

Department of Botany

School of Basic Sciences

Graduate Attributes

Students graduating from the program will benefit the society by adding to the highly skilled scientific workforce, in basic sciences, plant taxonomy, plant biotechnology, and agricultural sectors, in academia, industry and research institutions. They will have higher order thinking skills and capabilities aligned to resolve emerging regional, national, and international problems in agriculture and environment.

Course Structure

SEMESTER-I

Course Code	Course Title	Course Type	L	Т	Р	Cr
BOT.506	General Biochemistry	CC	3	0	0	3
BOT.508	Genetics	CC	3	0	0	3
BOT.510	Non-Vascular Plants Systematics	CC	3	0	0	3
BOT.527	Ecology and Biodiversity	CC	3	0	0	3
BOT.579	Botany Lab I	SBC	0	0	8	4
BOT.518	Biostatistics	CFC	3	0	0	3
	Individualized Education Plan	Tutorial/Remedial	0	2	0	0
Discipline Ele	ctives*: Opt any one					
BOT.576	Economic and Applied Botany	DEC	3	0	0	3
BOT.582	Applied Phycology	DEC	3	0	0	3
BCH.512*	Animal Cell Culture Technology	DEC	3	0	0	3
MIC.512*	Introduction to Cell and Tissue Culture	DEC	3	0	0	3
MME.515*	Molecular and Cellular Oncology	DEC	3	0	0	3
ZOL.514*	Animal Cell Culture and Applications	DEC	3	0	0	3
ZOL.525*	Nanobiology	DEC	3	0	0	3
ZOL.579*	Cytogenetics	DEC	3	0	0	3
	Total Credits		18	2	8	22

SEMESTER-II

Course	Course Title	Course Type	L	Т	Р	Cr
Code						
BOT.529	Vascular Plant Systematics	CC	3	0	0	3
BOT.521	Plant Molecular Biology	CC	3	0	0	3
BOT.523	Plant Physiology	CC	3	0	0	3
BOT.572	Anatomy and Developmental Biology of Plants	CC	3	0	0	3
BOT.517	Fundamentals of Plant Biology	IDC	2	0	0	2
BOT.580	Botany Lab II	SBC	0	0	6	3
BOT.583	Field Trip	SBC	0	0	2	1
	Individualized Education Plan	Tutorial/Remedial	0	2	0	0
Discipline E	lectives: Opt any one					1
BOT.553	Techniques in Plant Sciences	DEC	3	0	0	3
BOT.571	Metabolic Engineering and Synthetic Biology in Plants	DEC	3	0	0	3
BCH.527*	Developmental Biology	DEC	3	0	0	3
ZOL.529*	Genetic Engineering	DEC	3	0	0	3
ZOL.554*	Neurobiology and Degenerative pathophysiology	DEC	3	0	0	3
ZOL.553*	Vascular Biology	DEC	3	0	0	3
ZOL.572*	Endocrinology	DEC	3	0	0	3
HGE.527*	Human Embryology and Developmental Genetics	DEC	3	0	0	3
MME.527*	Stem Cell and Regenerative Medicine	DEC	3	0	0	3
HGE.528*	Population Genetics and Genetic Epidemiology	DEC	3	0	0	3
MIC.524*	Environmental Microbiology	DEC	3	0	0	3
LBI.526*	Biomolecular Structure Modelling and Drug Design	DEC	3	0	0	3
Total			17	2	8	21

SEMESTER-III

Course Code	Course Title	Course Type	L	Т	Р	Cr
BOT.577	Mycology and Plant Pathology	CC	3	0	0	3
BOT.525	Plant Tissue and Organ Culture	CC	3	0	0	3
BOT.561	Critical Thinking and Soft Skills (University-Level)	VAC	2	0	0	2
BOT.519	Research Methodology	CFC	3	0	0	3
BOT.581	Botany Lab III	SBC	0	0	4	2
BOT.560	Entrepreneurship	CFC	2	0	0	2
BOT.600	Dissertation I SBC		0	0	8	4
	Individualized Education Plan	Tutorial/Remedial	0	2	0	0
Discipline El	ectives: Opt any one	1				
BOT.551	Recombinant DNA Technology	DEC	3	0	0	3
BOT.555	Molecular Stress Physiology	DEC	3	0	0	3
MME.555*	Evolution and Developmental Biology	DEC	3	0	0	3
EVS.557*	Ecotoxicology and Occupational Health	DEC	3	0	0	3
ZOL.577*	Reproductive Physiology	DEC	3	0	0	3
BCH.556*	Human Physiology	DEC	3	0	0	3
MIC.559*	Microbial Biotechnology	DEC	3	0	0	3
Total			16	2	12	22

SEMESTER-IV

Course Code	Course Title	Course Type	L	Т	Р	Cr
BOT.601	Dissertation II	SBC	0	0	40	20
Total			0	0	40	20

Table legends: L: Lectures, T: Tutorial, P: Practical, Cr: Credit (Two Practical credit hours = One credit), CC: Core Course, SBC: Skill Based Course, DEC: Discipline Elective Course, VAC: Value-added course, IDC: Interdisciplinary course; DE: Discipline Enrichment Course, CFC: Compulsory Foundation

* Please refer to the syllabus of the respective department.

NB: MOOCs may be taken up to 40% of the total credits (excluding dissertation credits). MOOC may be taken in lieu of any course, but content of that course should match a minimum 70%. Mapping will be done by the department and students will be informed accordingly.

*Discipline Elective Courses offered by other allied departments can also be chosen. The list of all DECs to be offered in upcoming semester will be shared with students who can then make their final choice.

Semester-wise distribution of credit load

Semester	L	Т	Р	Cr
Ι	18	2	8	22
II	17	2	8	21
III	16	2	12	22
IV	0	0	40	20
Total	51	6	68	85

Course Type-wise distribution of credits

Course Type	L	Т	Р	Cr	% of Total
CFC	8	0	0	8	9.4
CC	30	0	0	30	35.3
IDC	2	0	0	2	2.4
VAC	2	0	0	2	2.4
SBC	0	0	68	34	40.0
DEC	9	0	0	9	10.6
Tutorial/Remedial	0	6	0	0	0
Total	51	6	68	85	100

Examination pattern and evaluation for Masters' students from 2023-24 session onwards

Formative Evaluation: Internal assessment shall be 25 marks using any two or more of the given methods: tests, open book examination, assignments, term paper, etc. The Mid-semester test shall be descriptive type of 25 marks including short answer and essay type. The number of questions and distribution of marks shall be decided by the teachers.

Summative Evaluation: The End semester examination (50 marks) with 70% descriptive type and 30% objective type shall be conducted at the end of the semester. The objective type shall include one-word/sentence answers, fill-in the blanks, MCQs', and matching. The descriptive type shall include short answer and essay type questions. The number of questions and distribution of marks shall be decided by the teachers. Questions for exams and tests shall be designed to assess course learning outcomes along with focus on knowledge, understanding, application, analysis, synthesis, and evaluation.

The evaluation for IDC, VAC and entrepreneurship, innovation and skill development courses shall include MST (50 marks) and ESE (50 marks). The pattern of examination for both MST and ESE shall be same as ESE described above for other courses.

Evaluation of dissertation proposal in the third semester shall include 50% weightage by supervisor and 50% by HoD and senior-most faculty of the department. The evaluation of dissertation in the fourth semester shall include 50% weightage for continuous evaluation by the supervisor for regularity in work, mid-term evaluation, report of dissertation, presentation, and final viva-voce; 50% weightage based on average assessment scores by an external expert, HoD and senior-most faculty of the department. Distribution of marks is based on report of dissertation (30%), presentation (10%), and final viva-voce (10%). The external expert may attend final viva-voce through offline or online mode.

Examination pattern from 2022-23 session onwards

Core, Discipline Foundation Courses	Elective,	and Compulsory	IDC, VAC	,		
Marks Evaluation			Innovation and Skill Development Courses Marks Evaluation			
Internal	25	Various methods				
	25	various methous	-	-		
Assessment						
Mid-semester test	25	Descriptive	50	Descriptive (70%)		
(MST)				Objective (30%)		
End-semester	50	Descriptive (70%)	50	Descriptive (70%)		
exam (ESE)		Objective (30%)		Objective (30%)		

Dissertation Proposal (Third Semester)			Dissertation (Fourth Semester)		
	Marks	Evaluation		Marks	Evaluation
Supervisor	50	Dissertation proposal and presentation	Supervisor	50	Continuous assessment (regularity in work, mid- term evaluation) dissertation report, presentation, final viva- voce
HoD and senior- most faculty of the department	50	Dissertation proposal and presentation	External expert, HoD and senior- most faculty of the department	50	Dissertation report (30), presentation (10), final viva-voce (10)

Marks for internship shall be given by the supervisor, HoD and senior-most faculty of the department.

Some Guidelines for Internal Assessment

- 1. The components/pattern of internal assessment/evaluation should be made clear to students during the semester.
- 2. The results of the internal assessment must be shown to the students.
- 3. The question papers and answers of internal assessment should be discussed in the class.
- 4. The internal assessment shall be transparent and student-friendly and free from personal bias or influence.

Semester-I

Course Title: General Biochemistry Course Code: BOT.506 Total Hrs: 45

L	Т	Р	Credits
3	0	0	3

Learning Outcomes

Upon successful completion of this course, the student will be able to:

CLO1: Demonstrate an understanding of basic biophysical chemistry.

CLO2: To understand the structure and function of biomolecules.

CLO3: To understand various metabolic pathways, and enzymatic machinery involved in metabolic pathways.

CLO4: To understand basics of enzymology, catalysis, kinetics and regulation.

Unit/	Content	Mapping with
Hours		CLO
Ι	Principles of biophysical chemistry, pH, Buffer, Reaction	CLO1
10 hours	kinetics, Thermodynamics, Colligative properties, Structure of atoms, Molecules and chemical bonds. Stabilizing interactions: Van der Waals, Electrostatic, Hydrogen bonding, Hydrophobic interaction, etc.	
	Practical aspects of basic biophysical chemistry.	
II 10 hours	Composition, structure and function of Biomolecules: Carbohydrates, Lipids, Proteins, Nucleic acids and Vitamins, Human energy requirements, Nutraceuticals. <i>Practical aspects of basic biophysical chemistry shall be</i>	CLO2
	covered	
III 15 hours	Metabolism: Bioenergetics and metabolism of Carbohydrates, TCA cycle, ETC, Oxidative phosphorylation, Pentose phosphate pathway, Fatty Acid Metabolism, Amino Acids and Nucleic acid metabolism. <i>Enzyme assays related to metabolic pathways shall be done in</i> <i>lab.</i>	CLO3
IV	Enzymology: Classification, Principles of catalysis,	CLO4
10 hours	Mechanism of enzyme catalysis, Enzyme kinetics; Michaelis Menten, Lineweaver burk and Bisubstrate kinetics, Enzyme inhibition, Enzyme regulation, Isozymes, clinically important enzymes.	
	Enzyme catalysis and kinetics shall be studied.	

Suggested Reading:

- Berg, J.M., Tymoczko, J.L. and Stryer, L. (2010). *Biochemistry*. W.H. Freeman & Company. USA.
- Haynie, D.T. (2007). Biological thermodynamics. Cambridge University. UK.

- Mathews, C.K., Van Holde, K.E. and Ahern, K.G. (2000). *Biochemistry*. Oxford University Press Inc. New York.
- Nelson, D. and Cox, M.M. (2017). *Lehninger Principles of Biochemistry*. W H Freeman & Co; 7 edition)
- Randall, D. J., Burggren, W. and French, K. (2001). *Eckert animal physiology*. W.H. Freeman & Company. USA.
- Shukla AN (2009). *Elements of enzymology*. Discovery Publishing. New Delhi, India.
- Voet, D. and Voet, J.G. (2017). *Principles of biochemistry*. CBS Publishers & Distributors. New Delhi, India.

Transaction Mode:

- 1. Lecture
- 2. Demonstration
- 3. Seminar
- 4. Group discussion
- 5. Tutorial
- 6. Problem solving
- 7. Self-directed learning

Tools

- 1. Power point Presentations
- 2. YouTube videos
- 3. Podcasts

L	Т	Р	Credits
3	0	0	3

Course Title: Genetics Course Code: BOT.508 Contact Hours: 45 Hrs

Learning outcomes

Upon successful completion of this course, the student will be able to:

CLO 1: Student would able to solve the various data-based problems in population genetics, concepts around hypothesis testing and null hypothesis.

CLO 2: Students will learn dosage compensation and its effect on sex determination, historical perspective around the structure of gene, modern concepts around the gene structure.

CLO 3: Students will learn the chromosome structure and structural changes, various chemical and physical based mutagens and changes in the DNA sequences arising due to mutation.

CLO 4: Students will be able to describe the different types of variation, genetic drift and the bottleneck effect in a population. Students will able to demonstrate as why heritable variation can be acted upon by natural selection and how each evolutionary force can influence the allele frequencies of a population.

Unit/ Hours	Content	Mappi ng with
		CLO
I 12 hours	Introduction and scope of genetics, Chromosomal basis of inheritance: Basic principles of Mendelian inheritance: Segregation and independent assortment, Alleles and multiple alleles, Human pedigrees and inheritance. Linkage analysis and gene mapping: Coupling and repulsion phase linkage, Crossing over and recombination.	CLO1
	Calculations of the allele frequencies depending upon the morphological data collected from class students. Different types of problems solving around the linkage analysis and gene mapping.	
II 11 hours	Gene Interaction: Sex determination and Sex-linked inheritance, Sex determination in humans, <i>Drosophila</i> and other animals, Sex determination in plants, Sex linked genes and dosage compensation. Human genetics: pedigree analysis. Gene concept: Fine structure of gene and gene concept, Fine structure analysis – Benzer's experiments, Complementation analysis and fine structure of gene, Complementation and recombination, Concept of gene.	CLO2
	Numerical problems for sex linked and sex influenced traits. Group Discussion about the latest research on human dosage compensation.	
III 11 hours	Extra-chromosomal inheritance and mutations: Chloroplast and Mitochondrial inheritance, Yeast, <i>Chlamydomonas/Neurospora</i> and higher plants Chromosomal aberrations: Types of changes– deletions, duplications, inversions, translocations, Change in chromosome	CLO3

	number: trisomy and polyploidy. Evolutionary history of bread wheat, Aneuploids–nullisomics, monosomics, and trisomics, Somatic aneuploids, Changes in chromosome structure, Properties of chromosomes for detection of structural changes. Mutations: Spontaneous and induced mutations, Somatic vs germinal mutation. <i>Field visit to find out possible mutations in the nature followed by</i> <i>group discussions.</i> <i>Analysis of various karyotype and its manifestations around the</i> <i>genotype morphology.</i>	
IV	Population genetics: Application of Mendel's laws to populations,	CLO4
11 hours	Hardy-Weinberg principle, inbreeding depression and heterosis, inheritance of quantitative traits.	
	Analysis of various real time population databases generated in genetics lab for analysis followed by group discussion around the different methods and statistical parameters.	

Suggested Reading:

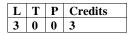
- Robert, J.B. (2021) Concepts of Genetics 4th Edition. McGraw-Hill Higher Education, UK.
- Hartl, D. and Jones, E., 2019. Analysis of Genes and Genomes. *Genetics*.
- Anthony, J.F., Miller, J.A., Suzuki, D.T., Richard, R.C., Gilbert, W.M. (2004). An *introduction to Genetic Analysis*. W.H. Freeman publication, USA.
- William, S. K., Michael, R. C., Charlotte, A. S., Michael, A. P. (2014). *Concepts of Genetics*. Pearson Education, UK.
- Snusted, D.P., Simmons, M. J. (2015). *Principles of Genetics*. John Wiley & Sons, New York.
- Jocelyn, E.K., Elliott, S.G., Stephen, T.K. (2018). *Lewin's Genes XII*. Jones & Bartlett Publishers, USA.
- Tamarin, R.H. (2017). *Principles of Genetics, International edtn.* McGrawhill, USA.
 Web Resources:

https://www.genome.gov/event-calendar/Current-Topics-in-Genome-Analysis http://www.dnai.org/index.htm

https://www.youtube.com/watch?v=TNKWgcFPHqw

Transaction Mode:

- 1. Lecture
- 2. Demonstration
- 3. Seminar
- 4. Group discussion
- 5. Tutorial
- 6. Problem solving
- 7. Self-directed learning
- Tools
 - 1. Power point Presentations
 - 2. YouTube videos
 - 3. Podcasts



Course Title: Non-Vascular Plant Systematics Course Code: BOT.510 Contact Hours: 45 Hrs

Learning Outcomes

CLO 1: Students will acquire the necessary skills related to plant systematics and understand the current state of the art of molecular phylogeny with a special focus on the tree of life. Students will be able to evaluate various taxonomic evidences and learn to prepare herbarium sheets.

CLO 2: Students will be able to demonstrate the taxonomy, morphology, anatomy, and life cycle of the major genera of algae.

CLO 3: Students will be able to demonstrate the taxonomy, morphology, anatomy, and life cycle of the major genera lichens.

ČLO 4: Students will be able to demonstrate the taxonomy, morphology, anatomy, and life cycle of the major genera of bryophytes.

Unit/ Hours	Content	Mapping with CLO
Ι	General Introduction to Plant Systematics: Taxonomy,	CLO1
12 hours	Classification and Biological nomenclature; use of dichotomous taxonomic keys, Tree of life, Basic Latin used in systematics, Concepts of species and hierarchical taxa, Speciation: Allopatry, Sympatry, Parapatry and Peripatry; Reproductive isolation mechanisms, The species problem, International Code of Botanic Nomenclature (ICBN): principles of priority, typification, effective and valid publications; voucher specimens in plant systematics, herbarium vouchers and herbariums.	
	Understanding the tree of life with special focus on kingdom plantae, IAPT Website. iTol: Interactive Tree of Life website: Hands-on training.	
II 11 hours	Phycology: Cyanobacteria, Algae-A brief Introduction, Seaweeds and Green Algae, Diatoms, Dinoflagellates, Microalgae, red Algae, Brown Algae	CLO2
	Collection of algal samples from local areas and their taxonomic identification through practical demonstration and discussion. Website: AlgaeBase	
III 11 hours	Lichens: Thallus structure and reproduction, ecological and economic importance with special emphasize on photobionts.	CLO3
	Collection of lichen samples from local areas and their taxonomic identification through practical demonstration and discussion.	

IV	Bryophytes: Defining features of embryophytes, Classification	CLO4
11 hours	of bryophytes; Major phylogenetic groups: Liverworts, non-	
	peristomate, peristomate, and hornworts, Origin and evolution of	
	heterotrichy in plants; Comparative account of gametophyte	
	structure; Sporophytic structure and evolution; Peristome	
	structure and its significance in the classification of Mosses,	
	Moss life cycle, Common mosses of India, ecological and	
	economic importance of mosses.	
	Collection of bryophyte samples from local areas and their	
	5 5 1 5 1 5	
	taxonomic identification through practical demonstration and	
	discussion.	

Suggested Reading:

- Judd, W.S., Campbell, C.S., Kellogg, E.A., Stevens, P.F. and Donoghue, M.J. (2015). *Plant Systematics, A Phylogenetic Approach.* 4th edition, Sinauer Associates, Inc. USA.
- Graham, L., Wilcox. L.W. (2000). Algae. Prentice Hall. P 1416.
- Schuh, R.T. and Brower, A.V.Z. (2009). *Biological Systematics: Principles and Applications*. Comstock Pub Assoc.
- Lee, R.E., (2018). Phycology, 5th edition, Cambridge University Press, Cambridge.
- Bold, H.C. and Wynne, M.J., (1985). Introduction to the Algae, 2nd Edition, Prentice-Hall Inc.
- Goffinet, B. and Shaw, J. A. (2009). Bryophyte biology, 2nd Edition, Cambridge, UK: Cambridge University Press
- Rashid, A. (1998). An Introduction to Bryophyta, 1st Edition, Vikas Publishing House Pvt. Ltd., New Delhi.
- Web resources:
 - https://itol.embl.de/
 - https://www.britishbryologicalsociety.org.uk/resources/bryophyteidentification/
 - https://www.algaebase.org/
 - https://www.iaptglobal.org/

Transaction Mode:

- 1. Lecture
- 2. Demonstration
- 3. Seminar
- 4. Group discussion
- 5. Tutorial
- 6. Problem solving
- 7. Self-directed learning

Tools

- 1. LMS
- 2. YouTube videos
- 3. Related Swayam Courses
 - 4. Podcasts
- 5. IAPT Glossary

L	Т	Р	Credits
3	0	0	3

Course Title: Ecology and Biodiversity Course Code: BOT.527 Contact Hours: 45

Learning Outcome

Upon successful completion of this course, the student will be able to:

CLO 1: Understand the basics of ecosystem and population ecology, biodiversity and various threats on biodiversity.

CLO 2: Understand the vegetative organization in community and how changes take place during ecological succession, flow of energy in an ecosystem, role of biogeochemical cycles in environment and sources of greenhouse gases and their role.

Unit/ Hours	Content	Mapping with CLO
I 12 hours	Ecosystem: Physical environment, biotic environment, biotic and abiotic interactions. Concept of habitat and niche, niche width and overlap, fundamental and realized niche, resource partitioning and character displacement, Structure and function, energy flow and mineral cycling (CNP), primary production and decomposition, Ecological succession, concept of climax. Nature of communities, community structure and attributes, edges and ecotones.Group discussion on various biogeochemical cycles, interaction of biotic and abiotic factors.iDivBiodiversityPortal(evolutive version):	CLO1
II 12 hours	 https://doi.org/10.25829/idiv.286-21-2695. Population ecology: Characteristics of a population, population growth curves, population regulation, life history strategies (r and K selection), concept of metapopulation – demes and dispersal, interdemic extinctions, age structured populations. Types of interactions, interspecific competition, herbivory, carnivory, pollination and symbiosis. GIS and Biogeography. Group discussion, BioTIME: A database of biodiversity time series 	CLO1
III 11 hours	Overview of Biodiversity: Importance of biodiversity: Bioprospecting, Biopiracy, Patterns of biodiversity, Endemism and hotspots, Continental drift and dispersal routes, Role of extinctions and additions, measuring biodiversity: Realism vs. Nominalism, Species richness, species evenness, Simpson's diversity index, Biodiversity acts, Conservation of biodiversity. Concept of biosphere reserves and current status. <i>Group discussion'' Global Biodiversity Information Facility</i> (<i>GBIF</i>) database (https://www.gbif.org/).	CLO2
IV 10 hours	Conservation biology: Overview of HIPPO: Habitat Loss, Invasive Species, Pollution, Human Population, and	CLO2

6	ange, Climate Change mitigation dit, Kyoto Protocol, CBD and othe
International Environmental	Agreements.
Group Discussion, https://www.iucnredlist.org/ Biological Diversity)	IUCN Red Data Lis www.cbd.int (Convention or

Suggested Reading:

- Odum, E. and Barrett, G.W. (2005). Fundamentals of Ecology. Brooks Cole, USA.
- Prasanthrajan, M and Mahendran, P.P. (2008). A Text Book on Ecology and Environmental Science. Agrotech, India.
- Begon, M. and Townsend, C.R. (2021). Ecology: from individuals to ecosystems. John Wiley & Sons.
- Sharma, P.D. (2005). *Ecology and Environment*. Rastogi Publications, Meerut, India.
- Verma, P.S. Agarwal, V. K. (2000). *Environmental Biology: Principles of Ecology*. S. Chand, New Delhi, India.
- Gupta, S. and Singh J. (2014) Environmental Science and Conservation. S, Chand Publishing, New Delhi
- Web Resources:

https://doi.org/10.25829/idiv.286-21-2695. https://www.gbif.org/ https://www.iucnredlist.org/ www.cbd.int

Transaction Mode:

- 1. Lecture
- 2. Demonstration
- 3. Seminar
- 4. Group discussion
- 5. Tutorial
- 6. Problem solving
- 7. Self-directed learning

Tools

- 1. Power point Presentations
- 2. YouTube videos
- 3. Podcasts

Ι		Т	Р	Credits
0)	0	8	4

Course Title: Botany Lab I Course Code: BOT.511 Total Hours: 60 Hrs

Learning outcomes:

Upon successful completion of this course, the student will be able to: CLO1: Hands-on training related to protocols and methods related to biochemistry. CLO2: Demonstrate the practical applicability of basic genetics and population genetics. CLO3: Demonstrate the morphology and anatomy of various non-vascular plants and skill to learn plant collection, taxonomy and herbarium preparation of algae/lichens/bryophytes. CLO4: Demonstrate the ecological methods and analytical strategy **Course Content:**

General Biochemistry:

- Preparation of Solutions, buffers, pH setting etc. (2 Hrs) CLO1
- Amino acid and carbohydrate separations by paper & thin layer chromatography. (3 Hrs) CLO1
- Quantitative Estimation of Proteins, Sugars, total lipids and amino acids. (3 Hrs) CLO1
- Assay and estimation of different enzymes e.g., invertase, amylases, acid and alkaline phosphatases in plant seeds. (4 Hrs) CLO1
- Principle and application of electrophoresis, Native, SDS PAGE. (3 Hrs) CLO1
- Estimation of total phenolic compounds. (3 Hrs) CLO1
- Extraction and estimation of vitamins. (2 Hrs) CLO1

Genetics:

- Allele frequency: Calculation of allele frequencies. Calculating recessive gene frequency, Calculate frequency of sex –linked alleles. To test PTC tasting ability in a random sample and calculate gene frequencies for the taster and non–taster alleles. (3 Hrs) CLO2
- **Karyotyping:** Karyotyping of normal & abnormal chromosome sets. Monohybrid and dihybrid ratios, Multiple alleles, Epistasis Problems. (3 Hrs) CLO2
- Inheritance and pedigree analysis: Inheritance patterns in Man Numerical on Pedigree analysis- Autosomal patterns, X–linked patterns, Y–linked patterns. Mitochondrial inheritance patterns. (2 Hrs) CLO2
- Identification of inactivated X chromosome as Barr body and drumstick.(2 Hrs) CLO2
- Blood group typing using hemagglutination tests. (2 Hrs) CLO2
- Studies of a Model organism: Identification of normal and mutant flies (Drosophila melanogaster). (2 Hrs) CLO2
- To study finger ball and palmar dermatoglyphics and calculate indices. 2 Hrs (CLO4)
- To test for color blindness using Ishihara charts and Molecular Mapping of Genes. (4 Hrs) CLO2, CLO3 & CLO4

Non-Vascular Plant Systematics:

- Algae: Identification of common algae of Indian subcontinent, sectioning, and microscopy of algal specimen. (5 Hrs) CLO4
- **Bryophytes:** External morphology and internal anatomy of the vegetative and reproductive organs of genera studied in the theory. (5 Hrs) CLO4
- **Basic Taxonomy:** Field sampling trip and report using GPS, sample collection, preparation of herbarium (algae/lichens/bryophytes), submission of report based on field trips. Herbarium preparation. Identification of plants by morphometry. (10 Hrs) CLO4

Ecology and Biodiversity

- Ecosystem analysis: Quadrat method- Data collection Methods and species diversity estimations. Field and Laboratory Investigations, Biomes study. Eco-modeling. (6 Hrs) CLO5
- Monitoring: Biological Monitoring. Air, water and soil analysis. (5 Hrs) CLO6
- Vegetation sampling methods: Quadrats, Line, Random Number generation etc. Usage of handheld GPS device and maps overlay. (4 Hrs) CLO7
- Measurement of Biodiversity: Species Richness and Evenness, Various Indices (5 Hrs) CLO5

Suggested Reading:

- Campbell, M.K. (2012) Biochemistry, 7th ed., Published by Cengage Learning.
- K. Wilson & K.H. Goulding (1991) A Biologist guide to Principles and Techniques of practical Biochemistry, ELBS Edition.
- Sambrook, J., Fritish, E.F., Maniatis, T. (2000). *Molecular cloning: A laboratory manual*. Cold Spring Harbor Laboratory Press, New York.
- K. Wilson and J. Walker (2010) *Principles and Techniques of Biochemistry and Molecular Biology*, Seventh edition.
- Karp, G. 1999. Cell and Molecular Biology: Concept and Experiments. John Wiley and Sons, Inc., USA.
- Gabrielson, P. W., Widdowson, T. B., & Lindstrom, S. C. (2004). Keys to the seaweeds and seagrasses of Oregon and California: North of Point Conception.
- Eugene Odum (2004). Fundamentals of Ecology. Brooks. ColeOther Protocols and Monographs pertinent to taxonomy practicals
- Web tools pertinent to taxonomy including iTOL

Evaluation Criteria: Total Marks – 100,

End semester exam (50 marks), Continuous assessment (30 marks), Lab record (10 marks), Viva (10 marks).

Transactional Modes: Demonstration, Practical performance, Numerical problem solving, practical with real specimens, Problem solving, Group discussion, In-campus, and off-campus field trips.

Tools used: PPT, Video, Animation, Podcast.

Compulsory Foundation Course

Course Title: Biostatistics Course Code: BOT.518 Contact hours: 45

L	Т	Р	Credits
3	0	0	3

Learning Outcomes

Upon successful completion of this course, the student will be able to:

CLO 1: Learn basics of critical thinking and scientific methodology essential for the understanding of biostatistics

CLO 2: Learn about statistical hypothesis testing, significance and power

CLO 3: Learn various statistical significance tests including t-Tests, F-test, χ^2 test, correlation, regression etc.

CLO 4: Learn about probability relevant to biological research

Unit/	Content	Mapping
Hours		with CLO
Ι	Overview of Biostatistics: Essentials of Critical Thinking, Scientific	CLO1
12 hours	Methodology, Types of Studies, Levels of Measurements,	
	Summarizing Data, Charting with Excel, Descriptive statistics:	
	Measures of central tendency and dispersal, Kurtosis and Skewness,	
	Error Bars, Moments, Normality Tests and Outliers	
	Webcomic XKCD on Math related cartoons	
II	Statistical Hypothesis Testing: Concepts of population, Sample,	CLO2
11 hours	Confidence Intervals, Statistical Hypothesis testing, Significance and	
	P values, CI and Statistical Significance, Statistical Power and	
	choosing the right sample size.	
	Web-based sample size and power calculators	
III	Inferential Statistics: t-Distribution and tests of significance based	CLO3
12 hours	on t-distribution, F-distribution and tests of significance based on F	
	distribution, χ^2 Distribution and tests of significance based on χ^2	
	distribution, Comparing Proportions, Gaussian, Binomial, Lognormal	
	and Poisson Distributions, Pearson's Correlation, Simple Linear	
	Regression, Non-Linear Regression, Nonparametric tests	
	Web-based statistical hypothesis testing tools	
IV	Mathematical Biology: Permutations and Combinations,	CLO4
11 hours		
11 nours	Probability, Bayes Theorem and Likelihood, Statistics with MS	
11 nouis	Excel and GraphPad Prism, Key concepts of statistics, Statistical	
11 nours		

Suggested Reading:

- Harvey Motulsky (2013) Intuitive Biostatistics: A Nonmathematical Guide to Statistical Thinking. OUP USA; 3 edition
- Biostatistics A Methodology for the Health Sciences Gerald van Belle, Patrick J. Heagerty, Lloyd D. Fisher, Thomas S. Lumley
- Introductory Biostatistics Chap T. Le
- Norman, G. and Streiner, D. (2008). *Biostatistics: The Bare Essentials*. 3/e (with SPSS). Decker Inc. USA.
- Sokal, R.R. and Rohlf, F.J. (1994). Biometry: The Principles and Practices of Statistics in Biological Research. W.H. Freeman publishers, USA.
 Web resources: https://stats.stackexchange.com/
 Royal Society's Visual Guide to Cognitive Biases accessible at:

https://www.scribd.com/document/253916350/Cognitive-Biases-a-Visual-Study-Guideby-the-Royal-Society-of-Account-Planning-VERSION-1

Transaction Mode:

1. Lecture

- Tools
- 2. Demonstration
- 3. Seminar
- 4. Group discussion
- 5. Tutorial
- 6. Problem solving
- 7. Self-directed learning
- 1 1
 - 1. LMS
- YouTube videos
- 3. Related Swayam Courses
- 4. Podcasts

(Tutorial/Remedial)

L	Т	Р	Credits
0	2	0	0

Course Title: Individualized Education Plan Contact hours: 30

Learning Outcomes:

The student would be able to **CLO1:** To understand the concepts better, absorb and assimilate the content related to courses in the respective semester.

Remedial classes will be taken to cater the learning needs of all the learners. Objective of this class is to facilitate the students to understand the concepts better, absorb and assimilate the content more effectively during extra hours. (CLO1)

Discipline Elective Courses: Opt any one

Course Title: Economic and Applied Botany Course Code: BOT.576 Contact hours: 45

 L
 T
 P
 Credits

 3
 0
 0
 3

Learning Outcomes:

Upon successful completion of this course, the student will be able to:

CLO1: Understand the origin of agriculture and modern agricultural practices.

CLO2: Demonstrate understanding of the common economic plants and their commercial applications.

CLO3: Demonstrate understanding of emerging technologies and value-added products from plants and their role in sustainable development.

CLO4: Demonstrate an understanding of ethnobotany and its importance.

Unit/ Hours	Content	Mapping with CLO
I 11 hours	Basic introduction to economic botany- Algae, Bryophytes, Pteridophytes, Gymnosperms, and Angiosperms. Plants and their products. World centres of primary diversity of domesticated plants, Concept of centres of origin, and their importance.Group discussion on the commercial value of plant groups, understanding the origin of agriculture, ancient and modern	CLO1
II 12 hours	agricultural practices.Origin, morphology, cultivation and uses of cereals. Cultivation and uses of fruits, vegetables, spices, beverages, and legumes. Cultivation and uses of forage and fodder crops, wood and timber- yielding plants, non-wood forest products- raw materials for paper 	CLO2
III 11 hours	Introduction to Sustainable Development, Role of plants in sustainable development. Biofuels from plants. Carbon sequestration and phytoremediation. Agroforestry and Ecotourism. Bioinoculants and biocontrol. Plant-based feed, nutraceuticals and edible vaccines. Plants in vegan food industry. Metabolic and genetic engineering of plants for commercial products.	CLO3

	Demonstrate understanding on the plant-based value-added products for sustainable development and environmental applications through peer group learning and assignments.	
IV	Ethnobotany: Brief account of Folk/Tribal communities of India, CLO4	
11 hours	Role of Ethnobotany in sustainable development and conservation.	
	Methods and techniques used in Ethnobotany. Peoples' biodiversity	
	Register. Biodiversity and conservation of some useful medicinal	
	plants, Common plants used in ethnomedicine: Preparation and	
	their uses.	
	Understanding the importance of ethnobotany and its	
	implementation for the betterment of human society through peer	
	group learning. Discussion on Peoples' biodiversity Register.	

Suggested readings

- Bhat, R. A., Tonelli, F. M. P., Dar, G. H. and Hakeem, K. R. (Eds.). (2021). *Phytoremediation: Biotechnological Strategies for Promoting Invigorating Environs.* Elsevier.
- Bhat, R.A., Singh, D.A., Tonelli, F.M.P. and Hakeem, K.R. (2022). *Plant and Algae Biomass (Feasible Sources for Biofuel Production)*. Springer International Publishing.
- Gupta, V. K. (2016). *Traditional and folk herbal medicine: Recent researches* (Vol. 3) (New Delhi, India: Daya Publishing House).
- Kochhar, S.L. (2016). *Economic Botany: A Comprehensive Study 5th Edition* Cambridge University Press.
- Martin, G. J. (2004). *Ethnobotany: A Methods Manual 1st Edition*. Routledge.
- Pullaiah, T., Krishnamurthy, K. V. and Bahadur, B. (2017). *Ethnobotany of India*, 5-*Volume Set*. Routledge.
- SWeb resources:https://www.pmfias.com/organic-farming-bio-fertilizers-and-theiruse-in-agriculture/

https://link.springer.com/article/10.1007/s43615-021-00129-7 https://www.nature.com/articles/s41467-020-16982-3 https://nph.onlinelibrary.wiley.com/doi/full/10.1002/ppp3.39 https://www.nature.com/scitable/knowledge/library/phytoremediation-17359669/ https://www.greenmatters.com/p/plant-based-meat-ingredients

Transaction Mode: 1. Lecture

- 2. Demonstration
- 3. Seminar

- Group discussion
 Tutorial
 Problem solving
 Self-directed learning
- Tools
 - 1. LMS

 - YouTube videos
 Related Swayam Courses
 - 4. Podcasts

L	Т	Р	Credits
3	0	0	3

Course Title: Applied Phycology Course Code: BOT.482 Contact hours: 45

Learning Outcomes:

Upon successful completion of this course, the student will be able to:

CLO1: Learn the basics of algal physiology and commercial-scale cultivation.

CLO2: Demonstrate understanding of the potential role of algal systems in achieving Sustainable Development Goals.

CLO3: Demonstrate understanding of the algae-based technologies for environmental and industrial applications.

CLO4: Demonstrate understanding of the value-added products from algae, technology advancements, and commercialization.

Unit/ Hours	Content	Mapping with CLO
Ι	Overview of algae cultivation methods: General importance of	CL01
11 hours	algae, and their ecophysiology, Methodologies for sampling,	
	Isolation, purification, identification (morphometric and	
	molecular) and conservation, Algal physiology and nutrition,	
	Basic to advanced algae culturing techniques, Algae cultivation:	
	Phototrophic, Heterotrophic and Mixotrophic; Biomass	
	harvesting and drying techniques, Mass scale algae cultivation:	
	Methods, National and International status.	
	Demonstrate the methods for laboratory and commercial scale	
	algae-biomass production through research-based articles and	
	group discussion	
II	Environmental applications of algae: Introduction to the UN's	CLO2 and
11 hours	Sustainable Development Goals (SDGs), Algae and SDGs,	CLO3
	Algae-based systems for wastewater treatment and carbon	
	sequestration, Carbon credits, Algae-based technologies for the remediation of contaminates sites (aquatic and terrestrial	
	environment), Reclamation of degraded Algae-microbe	
	interaction and its importance, Algal allelopathy, Algae as	
	environmental indicators, Algal blooms.	
	Demonstrate understanding of the environmental applications	
	of algae through research-based articles and group discussion	
III	Algae-based commercial products: Algal metabolites and	CLO3
12 hours	their importance, Bioactive compounds in algae, Extraction of	
	compounds of industrial importance, Algal toxins and biocides,	
	Toxicity tests and bioassays, Algae derived Nutraceuticals,	

	Pharmaceuticals and Edible-vaccines, Cosmetics, Bioplastics,		
	Algae-based aquaculture feed, animal feed, Algae as food,		
	Functional food from algae, Algalization and soil health, Algal		
	biofertilizers and biocontrol, Biofuels from algae, Biodiesel,		
	Bioethanol, Thermochemical conversion of algae biomass and		
	potential products, Anaerobic digestion and biogas production		
	using algae biomass, Biohydrogen production.		
	Demonstrate understanding of the industrial applications of		
	algae through research-based articles and group discussion		
IV	Commercialization: Biochemical and metabolic engineering of	CLO4	
11 hours	algae for industrial applications, Techniques for genetic		
	modification and editing, Life-cycle assessment and		
	commercialization challenges, Current status of algae industries.		
	Demonstrate the national and international status of the algae		
	industry, and field advancements in the commercial use of algae		
	through research-based articles, web sources, and group		
	discussion		

Suggested readings:

- Richmond, A. and Hu, Q., 2013. Handbook of microalgal culture: Applied Phycology and Biotechnology. John Wiley & Sons, eISBN: 9781118567166
- Yousuf, A. ed., 2020. Microalgae Cultivation for Biofuels Production. Academic Press, ISBN: 9780128175361.
- Alam, M.A., Xu, J.L. and Wang, Z. eds., 2020. Microalgae biotechnology for food, health, and high value products. Singapore: Springer. eISBN: 9780128241813.
- Slocombe, S.P. and Benemann, J.R. eds., 2017. Microalgal production for biomass and high-value products. CRC Press, ISBN 9781032097923.
- Jacob-Lopes, E., Maroneze, M.M., Queiroz, M.I. and Zepka, L.Q. eds., 2020. Handbook of microalgae-based processes and products: fundamentals and advances in energy, food, feed, fertilizer, and bioactive compounds. Academic Press. ISBN: 978-0-12-818536-0.
- Singh, B., Bauddh, K. and Bux, F. eds., 2015. Algae and environmental sustainability (Vol. 7). India: Springer. eBook ISBN978-81-322-2641-3.
- Bux, F. and Chisti, Y. eds., 2016. Algae biotechnology: products and processes. Springer, eISBN: 978-3-319-12334-9.
- Nambisan, P., 2017. An introduction to ethical, safety and intellectual property rights issues in biotechnology. Academic Press.
- El-Sheekh Mo, Abomohra Ae., eds., 2021. Handbook of Algal Biofuels, Aspects of Cultivation, Conversion, and Biorefinery. ISBN: 978-0-12-823764-9.
- Venkataraman G.S., 1972. Algal Biofertilizers and Rice Cultivation. Today & Tomorrow's Printers & Publishers, p. 75.
- Web resources:

https://sdgs.un.org/goals https://doi.org/10.1016/j.copbio.2014.11.001 https://doi.org/10.1016/j.crsust.2021.100050 https://doi.org/10.1016/j.jenvman.2021.113257 https://doi.org/10.1016/j.biotechadv.2018.04.004 https://doi.org/10.1016/j.algal.2017.08.024 https://doi.org/10.1186/s12934-021-01656-6

Transaction Mode:

- 1. Lecture
- 2. Demonstration
- 3. Seminar
- 4. Group discussion
- 5. Tutorial
- 6. Problem solving
- 7. Self-directed learning

Tools

- 1. LMS
- 2. YouTube videos
- 3. Related Swayam Courses
- 4. Podcasts

Semester-II

L	Т	P	Credits
3	0	0	3

Course Title: Vascular Plant Systematics Course Code: BOT.529 Contact hours: 45

Learning Outcome

Upon successful completion of this course, the student will be able to:

CLO 1: Learn the taxonomy, morphology, anatomy, and reproduction of the major genera of pteridophytes.

CLO 2: Learn the taxonomy, morphology, anatomy, and reproduction of the major genera of gymnosperms.

CLO 3: Learn in-depth taxonomy of angiosperms with APG-IV system. In-depth coverage of the morphology, anatomy, and reproduction in different genera of angiosperms.

CLO 4: Understand modern approaches in taxonomic studies and the role of taxonomy in conservation of biodiversity. Learn the skills of molecular systematics. Understand how DNA Taxonomy and DNA barcoding works.

Unit/ Hours	Content	Mapping with CLO
I	Pteridophytes: Defining features and classification of	CLO 1
-		CLUI
11 hours	pteridophytes; Euphyllophytes, Evolution of vascular systems in	
	plants; Early vascular plants: Rhyniophyta, Trimerophylophyta	
	and Zosterophylophyta; Major phylogenetic groups: Lycophytes	
	and Monilophytes; Brief account of structure and reproduction in	
	Ferns; Telome concept, apogamy and apospory, heterospory and	
	seed habit, Important aquatic and terrestrial ferns, Common ferns	
	of India, ecological and economic importance of ferns.	
	Group discussion on BPS Fern Guide.	
II	Gymnosperms: Defining features and classification of	CLO 2
11 hours	gymnosperms, Phanerogamic way of reproduction in plants,	
	General account of Glossopteridaceae, Comparative study of	
	Coniferales (Pinaceae, Cupressaceae, Araucariaceae,	
	Podocarpaceae, Cephalotaxaceae, Taxodiaceae), Taxales and	
	Gnetales (Gnetaceae, Ephedraceae and Welwitschiaceae),	
	Ginkgos, Cycads, Phylogeny of gymnosperms, Ecological and	
	economic importance of gymnosperms	
	Group discussion on Conifers Database.	
III	Angiosperms: Angiosperms Apomorphies, Evolutionary trends	CLO 3
12 hours	in characters, Fossil angiosperms, Principles and outline of	
	classification of Angiosperms: Takhtajan, Cronquist, merits and	
	demerits, Angiosperm Phylogeny Group (APG)-III and IV system,	
	Basal Angiosperms: ANITA Grade and Magnolids, "Monocots",	
	Eudicots, Basal Tricholpates, Caryophyllales, Santalales,	
	Saxifragales, Rosids: Vitales, geraniales, Fabids, Malvids,	

	Myrtales, Asterids: Cornales, Erycales, Lamids, Campanulids. Aquatic angiosperms including mangroves. Ecological and economic importance of Angiosperms	
	Peer discussion on the overview of various species identification apps for android/iPhone including PlantNet, and PlantSnap.	
IV	Molecular Systematics: Biodiversity characterization and	CLO 4
11 hours	inventorying- a taxonomic approach, DNA Barcoding, Major Loci used in molecular systematics of plants, Selection of loci, Tortoise and Hare approach in molecular systematics, phylogenetic tree and tree thinking, Monophyly, Paraphyly, Polyphyly, Apomorphy Vs Plesiomorphy, Homoplasy, Introduction to phylogeny reconstruction.	

Suggested Reading:

- Siddiqui, M.O., Pathak A. and Dikshit, A. (2016). Taxonomy of Angiosperms: Basic • Concepts, Molecular Aspects and Future Prospects, Studera Press, India.
- Bhojwani, S.S., Dantu, P.K. and Bhatnagar, S.P. (2014). Embryology of • Angiosperms, Vikash Publishing House, New Delhi, p 392.
- Gangulee, H.C. and Kar, A.K. (2011). College Botany Vol. II-(Algae+Fungi+Brophyta+Pteridophyta), New Central Book Agency, Kolkata
- Hall, B.G. (2011). Phylogenetic Trees Made Easy: A How-To Manual. Sinauer Associates, Inc. USA.
- Hennig, W., Dwight, D. and Zangerl, R. (1999). Phylogenetic Systematics. University of Illinois Press, USA.
- Judd, W.S., Campbell, C.S., Kellogg, E.A., Stevens, P.F. and Donoghue, M.J. (2015). Plant Systematics, A Phylogenetic Approach. 4th edition, Sinauer Associates, Inc. USA.
- Rashid, A., An Introduction to Pteridopyta by, 2nd edition, (2011)., Vikas Publishing House Pvt. Ltd., Noida.
- Schuh, R.T. and Brower, A.V.Z. (2009). Biological Systematics: Principles and Applications. Comstock Pub Assoc.
- Simpson, M. G., (2006). Plant Systematics. Elsevier Academic Press.
- Sporne, K.R. (2015). Morphology of Gymnosperms, B.I. Publication, New Delhi. Web resources
- http://www.ebps.org.uk/wp-content/uploads/2014/05/Fern-Guide01.pdf https://www.conifers.org/zz/gymnosperms.php

Transaction Mode:

3. Seminar

5.

1. Lecture 2. Demonstration

- Tools 1. LMS
- - 2. YouTube videos
 - 3. Related Swayam Courses
 - 4. Podcasts

Tutorial 6. Problem solving

4. Group discussion

7. Self-directed learning

Course Title: Plant Molecular Biology.	
Course Code: BOT.521	
Contact Hours: 45 Hrs	

L	Т	Р	Credit
3	0	0	3

Learning outcomes

Upon successful completion of this course, the student will be able to:

CLO 1: Students will gain knowledge in the gene regulation, learn the various aspects of chromatin modelling and its regulation.

CLO 2: Students will learn the DNA damage and DNA repair mechanisms.

CLO 3: Students will understand the pre and post mRNA processing, transcription and its regulation at different points.

CLO 4: Understand the genetic code, translation machinery, and processes involve in post translational modification and protein targeting.

Unit/	Content		
Hours		with CLO	
I 12 hours	Genome structure and function: Carrier of genetic information, Chemical structure of DNA and base composition, Watson-Crick model, Supercoiled DNA, Different forms of RNA: mRNA, tRNA, rRNA and other Types of RNA. Chromosome Structure, Chromatin and the Nucleosome: The nucleosome, Histone proteins, Chromatin structure: euchromatin, heterochromatin, Constitutive and facultative heterochromatin, Regulation of chromatin structure and nucleosome assembly, Nucleolus.		
	Group discussion on structural stability of DNA and RNA, latest research articles for chromatin remodeling and epigenetic inheritance, discussion various experiments pertain to chromatin.		
II 12 hours	Gene & Genome organization: Split genes, Overlapping genes, Transposons & retrotransposons, Gene clusters, Basic Processes, Replication of DNA: Prokaryotic and eukaryotic DNA replication, Mechanism of DNA replication, Enzymes and accessory proteins involved in DNA replication, Replication errors, DNA damage and their repair.	CLO 2	
	Group discussions around the transposons. Students will be divided in to two groups and will ask to debate on intron gain and intron loss theory.		
III 11 hours	Transcription and mRNA processing: Prokaryotic & eukaryotic transcription, general and specific transcription factors, Regulatory elements and mechanisms of transcription regulation, Transcriptional and posttranscriptional gene silencing: Initiation, Elongation & Termination of transcription, Capping, Polyadenylation, Splicing, editing, mRNA stability.	CLO 3	

	Nucleic acid databases i.e., NCBI, EBI and database search of nucleic acids, Finding of Open reading frames (ORF), group discussion.
IV 10 hours	Translation: Genetic code, Prokaryotic & eukaryotic translation, the translation machinery, mechanisms of chain initiation, elongation and termination, regulation of translation, co-and post- translational modifications of proteins.
	Swissprot database for gene translation tools, protein viewing servers, group discussion.

Suggested Reading:

- Fasman, G.D. (2019). *Practical Handbook of Biochemistry and Molecular Biology*. CRC Press, Taylor and Francis Group, UK.
- Gupta, P.K. (2005). Cell and Molecular Biology. Rastogi publications, Meerut, India.
- James, D.W., Baker, T.A., Bell, S.P., Gann, A. (2008). *Molecular Biology of the Gene*. Benjamin Cummings, USA.
- Jocelyn, E.K., Elliott, S.G., Stephen, T.K. (2018). *Lewin's Genes XII*. Jones & Bartlett Publishers, USA.
- Johnson, A., Lewis, J., Raff, M. (2007). *Molecular Biology of the Cell*. Garland Science, USA.
- Lodish, H., Berk, A., Chris, A.K. and Krieger, M. (2008). *Molecular Cell Biology*. W.H. Freeman, USA.
- Sambrook, J., Fritish, E.F., Maniatis, T. (2012). *Molecular cloning: A laboratory manual*. Cold Spring Harbor Laboratory Press, New York.
- Web resources:
 - https://www.ncbi.nlm.nih.gov/ https://blast.ncbi.nlm.nih.gov/Blast.cgi?PAGE_TYPE=BlastSearch https://www.uniprot.org/ https://web.expasy.org/docs/swiss-prot_guideline.html
 - https://web.expasy.org/docs/swiss-prot_guideline.ntm https://www.ebi.ac.uk/uniprot/

Transaction Mode:

- 1. Lecture
- 2. Demonstration
- 3. Seminar
- 4. Group discussion
- 5. Tutorial
- 6. Problem solving
- 7. Self-directed learning

Tools

- 1. Power point Presentations
- 2. YouTube videos
- 3. Podcasts

Couse Title: Plant Physiology Course Code: BOT.523 Contact Hrs: 45

1				
	L	Т	Р	Credits
	3	0	0	3

Learning outcomes

Upon successful completion of this course, the student will be able to:

CLO1: To learn about basic plant processes and their functioning aspects, nutrition and primary and secondary metabolism.

CLO2: The students will understand the plant water relationship and its transport system and appreciate the plant world we depend on.

CLO3: Deeply understand the plant growth regulators their biosynthesis and mechanism of action,

CLO4: Know about the basic principles of plant function, metabolism, secondary products, cell physiology & principles of growth & development.

Unit/ Hours	Content	Mapping with CLO	
I 14 hours	Photosynthesis, Respiration and Photorespiration: Light signaling quality and development, Light harvesting complexes, Mechanisms of electron transport, Photoprotective mechanisms, CO ₂ fixation, C3, C4 and CAM pathways. Citric acid cycle. Plant mitochondrial electron transport and ATP synthesis, Alternate oxidase, Photo-respiratory pathway. Nitrogen metabolism: Nitrate and ammonium assimilation, Amino acid biosynthesis.	CL01	
	<i>Practical aspects of photosynthesis, respiration amino acid quantification shall be done.</i>		
II 10 hours	i vitter returning, boute transport and photoassimilite		
III 11 hours	 Phytohormones: biosynthesis, storage, breakdown and transport, physiological effects and mechanisms of action. Sensory photobiology: Structure, function and mechanisms of action of phytochromes, cryptochromes and phototropins, Photoperiodism and Biological clocks. Mechanism of action of Phytohormones shall be done. 	CLO3	
IV 10 hours	Secondary metabolism: Biosynthesis of terpenes, Phenols and nitrogenous compounds and their roles. Growth, development and Programmed cell death: Apoptosis, Caspases, Importance and role of PCD in plant development.	CLO4	

Secondary metabolite quantification shall be done.

Suggested Reading:

- Buchanan, B.B. and Gruissem, W. (2015). *Biochemistry and molecular biology of plants*. Willy Blackwell ASPB USA.
- Ross and Salisbury. (2009). *Plant Physiology*. Cengage Learning (Thompson), New Delhi, India.
- Segel, I.H. and Segel, E. (1993). *Enzyme kinetics: Behavior and analysis of rapid equilibrium and steady-state enzyme systems.* Wiley-Interscience, USA.
- Taiz, L., Zeiger, E. Mollar, I. M. and Murphy, A. (2015). Plant physiology and Development 6th edition. . Sinauer Associates Inc., USA.

Transaction Mode:

1. Lecture

2. Demonstration

- 3. Seminar
- 4. Group discussion
- 5. Tutorial
- 6. Problem solving
- 7. Self-directed learning
- Tools
 - 1. Power point Presentations
- 2. YouTube videos

L	Т	Р	Credits
3	0	2	4

Course Title: Anatomy and Developmental Biology of Plants Course Code: BOT.572 Contact Hours: 60

Learning Outcome

Upon successful completion of this course, the students will be able

CLO 1: To understand morphology and anatomy of plants

CLO 2: To understand the detail study of male and female gametophyte formation in angiosperms and

interaction of pollen tube with pistil followed by double fertilization and embryo formation. **CLO 3:** Get knowledge on structure, development, classification and types of plant embryo followed by seed development and dormancy.

CLO 4: Students will learn in-depth differences related to development and anatomy of stem and roots with special reference.

Unit/	Content	Mapping with
Hours		CLO
Ι	Introduction of morphology and anatomy including brief	CLO 1
12 hours	historical account; External and internal organization of	
	higher plants; Morphology of root and stem and their	
	modifications; Xylem and phloem; Floral morphology and	
	anatomy, fruits and seeds; Periderm, Wood structure,	
	Sapwood and Heartwood, Growth rings	
	Discussion on morphology and anatomy of plant.	
II	Male and female gametophyte, Pollen-pistil interaction	CLO 2
10 hours	and Double fertilization: Microsporangium and	
	Microsporogenesis, Megasporangium and	
	Megasporogenesis, Gametophyte formation, Pollen	
	development, Ovule development.	
	Pollen tube guidance; recognition and rejection, Embryo-	
	sac development and double fertilization in plants,	
	preferential fertilization; pistil activation and ovule	
	penetration.	
	Discussion on reproductive parts and process of	
	fertilization in plants.	
III	Seed development and dormancy: Embryogenesis,	CLO 3
11 hours	Embryo and endosperm development, Classification of	

	typical dicot and monocot embryo, Seed maturation and	
	dormancy, polyembryony, apomixes, apospory.	
	Understanding the process of seed development and dormancy.	
IV	Shoot development: Organization of the shoot, apical C	LO 4
12 hours	meristem (SAM), Root development: Organization of root apical meristem (RAM), Vascular cambium and its derivatives, Anomalous secondary growth in roots and stems	
	with special reference plants <i>Nyctanthes</i> , <i>Bignonia</i> , <i>Strychnos</i> , <i>Salvadora</i> , <i>Boerhaavia</i> , <i>Dracaena</i> and <i>Tinospora</i> .	
	Case study of anomalous secondary growth through practical.	

Suggested Reading:

- Dawkins, R. (1996). *The Blind Watchmaker*, W.W. Norton & Company Jones and Bartlett Publishers.
- Hake, S. and Wilt, F. (2003). *Principles of Developmental Biology*. W.W. Norton & Company, New York, USA.
- Scott, F. and Gilbert, S.F. (2010). *Developmental Biology*. Sinauer Associates, Inc. USA.
- Slack, J.M.W. (2005). Essential Developmental Biology, Wiley-Blackwell, USA.
- Bhojwani, S.S. and Bhatnagar, S.P. (2016) Embryology of Angiosperms, Vikash Publishing House.
- Maheshwari, P. (2015) An introduction to the embryology of angiosperms, Nabu Press or Tata McGraw Hill
- Hake, S. and Wilt, F. (2003). Principles of Developmental Biology. W.W. Norton & amp; Company, New York, USA.
- Slack, J.M.W. (2005). Essential Developmental Biology, Wiley-Blackwell, USA.
- B P Pandey (2014) Plant Anatomy, S. Chand Publications
- Singh, Pande, Jain (2015) A Text Book of Botany, Rastogi Publications.
- Cutter, Elizabeth (1969), Plant Anatomy part –I Cells and Tissues IInd edition,EdwardArnold,London
- Cutter, Elizabeth (1971), Plant Anatomy Part- II Organs ,Edward Arnold London
- Fahn ,A. (1982), Plant Anatomy Vol I and Vol II Pergamon Press. Oxford New York
- Mauseth, James D. (1988) Plant Anatomy. Benjamin/Cummings.

Transaction Mode: 1. Lecture

- 2. Demonstration
- 3. Seminar
- Group discussion
 Tutorial

- 6. Problem solving
 7. Self-directed learning
- Tools
 - Power point Presentations
 YouTube videos

 IDC to another department (Our Student to choose one IDC from other department)

 L
 T
 P
 Credits

 2
 0
 0
 2

 Course Title: Fundamentals of Plant Biology Credits

Course Code: BOT.517 Contact Hours: 30

Learning Outcomes

Upon successful completion of this course, the student will be able to:

CLO 1: Learners will be able to understand the different types of cells and tissues in plants, their growth pattern and how wood is formed in plants.

CLO 2: Learner will be able to know the different metabolic activity which are essential for growth and development of plants.

CLO 3: Learner fundamentals of plant organization their functions, structures of different organs, functions and development.

CLO 4: The basis stages of plant life cycles including plant reproduction, seed formation and seed germination will help to understand the whole cycle of plant life for learners.

Unit/	Content	Mapping
Hours		with CLO
Ι	Organization and function of the plant body: cells and tissues	CLO 1
7 hours	differentiation, meristem, primary and secondary growth and wood	
	formation.	
	Identifications of different pics for different growth conditions.	
II	Plant metabolism: Glycolysis, photosynthesis, photorespiration, C4	CLO 2
8 hours	and CAM photosynthesis, Secondary plant chemistry and Plant	
	defenses	
	Identification of different plants with different type of	
	photosynthesis and different type of secondary metabolites.	
III	Organ structure and function: leaves, shoots and roots	CLO 3
7 hours	Identification of different organ structure manually.	
IV	Plant development and morphogenesis: life history strategies,	CLO 4
8 hours	organogenesis and hormones, plant reproduction, seed formation,	
	seed germination	
	Demonstration of complete life cycle of plants.	

Suggested readings:

- Evert R.F. (2017). Plant Anatomy: Meristems, Cells, and Tissues of the plant body: Their structure, function and development. 3Rd Edn Wiley Publishers,
- Fitzgerald L (2020) Plant Anatomy and Morphology: Structure, Function and Development, Callisto Reference, ISBN: 1641162589
- Garg R, Lyons-Sobaski S, Wise R (2018) Plant Anatomy: A concept-based approach to the structure of seed plants. Springer, ISBN: 3319772082
- David L. Nelson and Michael Cox. (2017). Lehninger Principles of Biochemistry: International Edition.

Rudall PJ (2020) Anatomy of flowering plants: An introduction to plant structure and development. Cambridge University Press, ISBN: 1108749127 ٠

Tools

Transaction Mode:

- 1. Lecture 2. Demonstration
- 3. Seminar
- 1. LMS
- YouTube videos
 Related Swayam Courses
- 4. Podcasts
- 4. Group discussion 5. Tutorial 6. Problem solving
- 7. Self-directed learning

ſ	L	Т	Р	Credits
ľ	0	0	4	2

Course Title: Botany Lab II Course Code: BOT.580

Contact Hrs: 60

Course learning outcomes (CLO):

Upon successful completion of this course, the student will be able to:

CLO1: Learn the skills of plant taxonomic, molecular systematics and morphology of vascular plant groups

CLO2: Demonstrate the nucleic acid isolation, PCR and restriction digestion of DNA. CLO3: Upon successful completion of this course, the student will be able to learn about various aspects of physiological process and their measurements.

CLO4: Anatomical demonstration of reproductive and anomalous structure of plants.

Course Content:

Vascular Plants Systematics

- **Pteridophytes:** External morphology and internal anatomy of the vegetative and reproductive organs of genera given in the theory. (4 Hrs) CLO4
- **Gymnosperms and Angiosperms:** External morphology and internal anatomy of the vegetative and reproductive organs of genera given in the theory. (3 Hrs) CLO4
- **Taxonomy:** Description of a species based on live specimens of the families mentioned in the theory as well as their herbarium preparation. (3 Hrs) CLO5
- Molecular Systematics: BLAST, Introduction to MEGA, Multiple Sequence Alignment, CLUSTALW, MUSCLE, Model Selection, Construction of Phylogenetic Trees (4 Hrs) CLO7
- Field trips to familiarize with the diversity of vascular plants. Sample collection, preparation of herbarium, submission of report based on field trips. (6 Hrs) CLO5 & CLO6

Molecular Biology:

- Isolation of genomic DNA from Plant, Quantification of DNA using spectrophotometric method. RNA isolation, cDNA synthesis, RT-PCR. (5 Hrs) CLO6
- Digestion of DNA using restriction endonucleases, Resolution and molecular weight estimation of fragmented DNA using agarose gel electrophoresis. (3 Hrs) CLO6
- Construction of restriction map by single and double digestion, Designing DNA probe, Southern blot hybridization (demonstration only). 3 (Hrs) CLO6
- Amplification of known DNA sequences by Polymerase Chain Reaction. (4 Hrs) CLO6

Plant Physiology:

- Osmosis, Plasmolysis, Relative leaf water content, Imbibition. (2 Hrs) CLO7
- Growth Parameters: CGR, RGR. LAR, PAR etc. (2 Hrs) CLO7
- Quantitative estimation of chlorophyll a, b, carotenoids, anthocyanins, and Measurement of Photosynthesis (Pn). (2 Hrs) CLO7
- Membrane Damage analysis (Electrolyte leakage, Lipid peroxidation etc.) (2 Hrs) CLO7
- Quantitative estimation of proteins, sugars and amino acids, and Thin Layer Chromatography for separation of amino acids and principle and application of electrophoresis. (2 Hrs) CLO7

- Assay and estimation of acid, alkaline phosphatases (in plant seeds) and assay and estimation of amylases from different plant tissues. (2 Hrs) CLO7
- Effect of phytohormones (auxin, cytokinin, gibberellic acid) on plant growth and estimation of enzymatic and non-enzymatic antioxidants. (3 Hrs) CLO7
- TTC reduction and mitochondrial respiratory ability. (2 Hrs) CLO7

Anatomy and Developmental Biology of Plants

- Male and female gametophyte: Demonstration of microsporangium and Microsporogenesis, Megasporangium and Megasporogenesis, types of pollen and ovule in the angiospermic plants. (4 Hrs) CLO9)
- Embryogenesis: Demonstration of typical dicot and monocot embryo. 8 Hrs (CLO8) Anatomy: Sectioning of root and stem of dicot and monocot plants including plants showing anomalies- *Nyctanthes, Bignonia, Strychnos, Salvadora, Boerhaavia, Dracaena* and *Tinospora*. 8 Hrs (CLO10)

Suggested Reading:

- Judd, W.S., Campbell, C.S., Kellogg, E.A., Stevens, P.F. and Donoghue, M.J. (2015). *Plant Systematics, A Phylogenetic Approach*. 4th edition, Sinauer Associates, Inc. USA.
- Farnsworth, Elizabeth (2016). Plant Systematics: A Phylogenetic Approach. Rhodora118.976: 418-420.
- Maheshwari, P. (2015) An introduction to the embryology of angiosperms, Nabu Press or Tata McGraw Hill
- Kumar, A. and Bendre, A., 1986. A textbook of practical botany, vol. I, II.
- J. Sambrook and D. Russell (2001) Molecular Cloning: A Laboratory Manual, Fourth edition.
- Sambrook, J., Fritish, E.F., Maniatis, T. (2000). *Molecular cloning: A laboratory manual*. Cold Spring Harbor Laboratory Press, New York.
- Srivastava, L.M. Plant Growth and Development. New York: Associated Press, 2002. Print.
- Taiz, L., and Zeiger, E. Plant Physiology. California: The Benjamin/Cumming Publishing Company, 1998. Print

Evaluation Criteria: Total Marks – 100, End semester exam (50 marks), Continuous assessment (30 marks), Lab record (10 marks), Viva (10 marks).

Transactional Modes: Demonstration, Practical performance, Numerical problem solving, practical with real specimens, Problem solving, Group discussion, In-campus, and off-campus field trips.

Tools used: PPT, Video, Animation, Podcast.

Course Title: Field Trip Course Code: BOT.583 Contact Hrs: 30

L	Т	Р	Credits
0	0	2	1

Learning Outcome The student would be able to CLO1: Learn the basics of exploration-based research CLO2: Enrich and execution of diversity and taxonomic identification of indigenous flora.

A field trip shall be conducted for a minimum of five days to explore the indigenous flora of a diversity rich area. The student shall carry out a field survey of the diversity and taxonomy of plants and submit a report upon the completion of the tour. The report shall be evaluated by the departmental committee and given satisfactory/non-satisfactory.

(Tutorial/Remedial)

L	Т	Р	Credits
0	2	0	0

Course Title: Individualized Education Plan Contact hours: 30

Learning Outcomes:

The student would be able to **CLO1:** To understand the concepts better, absorb and assimilate the content related to courses in the respective semester.

Remedial classes will be taken to cater the learning needs of all the learners. Objective of this class is to facilitate the students to understand the concepts better, absorb and assimilate the content more effectively during extra hours.

Discipline Elective Courses: Opt Any One

L	Т	Р	Credits
3	0	0	3

Course Title: Techniques in Plant Sciences Course Code: BOT.553 Contact hours: 45 Hrs

Upon successful completion of this course, the student will be able to:

CLO 1: The learner will be able to demonstrate the principle, working, data interpretation and applications of centrifugation and chromatographic techniques.

CLO 2: The students will be able to demonstrate the principle, working, data interpretation and applications of different spectroscopic techniques.

CLO 3: The students will understand the basis of techniques used in the nucleic acid isolation, purification and quantification and utilization to understand the genomic composition of different samples, and their further utilization in for various applications

CLO 4: To demonstrate the principle and applications of flow cytometry, histochemical and Immuno-techniques, antibody designing and their utilization for different analytical methods.

Unit/	Content	Mapping
Hours		with CLO
I 13 hours	Centrifugation: Principle and applications, Ultracentrifugation and their application in mass determination. Chromatography: Principle, procedure and applications of paper & amp; thin layer chromatography (TLC), gel filtration and ion exchange, affinity chromatography, GC (GLC & GSC), HPLC and FPLC. <i>Demonstration of a paper chromatography and sedimentation</i>	CLO 1
TI	process. Peer group-discussion and assignments.	CL O O
II 10 hours	Spectrometry: UV, IR, XRD, CD, NMR, atomic absorption and MS spectrophotometry. Microscopy: Light microscopy, phase contrast microscopy, fluorescent microscopy, scanning electron microscopy (SEM/FESEM), transmission electron microscopy	CLO 2

	(TEM), Scanning-probe microscopy, atomic force microscopy, CLSM.	
	Understanding the functioning of different types of microscopes. Peer group-discussion and assignments.	
III 12 hours	Nucleic acids: Isolation, purification and analysis of nucleic acids. Electrophoresis: Principle of gel electrophoresis, polyacrylamide gel electrophoresis (PAGE and SDS-PAGE), agarose gel electrophoresis, pulse field gel electrophoresis (PFGE) and 2-Dimensional gel electrophoresis. Polymerase chain reaction (PCR): Principle, types and applications, PCR based markers: RAPDs, SSRs, SNPs, ISSRs, and SCARs etc. Blotting techniques: Southern, Northern, Western, Dot blotting and hybridization, DNA fingerprinting. Demonstration of electrophoresis. Peer group-discussion and	CLO 3
IV 10 hours	assignments. Flow cytometry: Cell sorting, Hybridoma technology/Production of antibodies, Developing Monoclonal and Polyclonal antibodies. Histochemical and Immuno- techniques, Immunochemical Techniques: Radioimmunoassay (RIA), Enzyme Linked Immunosorbent Assay (ELISA) and Autoradiography. Mutation Analyses Techniques: Restriction mapping, SSCP analyses.	CLO 4

Suggested Reading:

- Brown, T.A. (2015). Gene cloning and DNA analysis: An Introduction. 6th Edition, Wiley-Blackwell Publisher, New York.
- Goldsby, R.A., Kindt, T.J. and Osborne, B.A. (2008). Kuby Immunology. 6th Edition, W. H. Freeman & Company, San Francisco.
- Gupta, P.K. (2010). Elements of biotechnology. 2nd edition, Rastogi Publications, Meerut, p 468.
- Gupta, S. (2005). Research methodology and statistical techniques, Deep & Deep Publications (P) Ltd. New Delhi.
- Kothari, C.R. (2008.) Research methodology(s). New Age International (P) Ltd., New Delhi
- Lewin, B. (2010). Genes X, CBS Publishers & Distributors. New Delhi.
- Mangal, S.K. (2007). DNA Markers *In* Plant Improvement. Daya Publishing House, New Delhi.
- Nelson, D. and Cox, M.M. (2021). Lehninger Principles of Biochemistry. 8th edition, W.H. Freeman and Company, New York.
- Primrose. S.B. and Twyman, R. (2006). Principles of Gene Manipulation and Genomics. Blackwell Publishing Professional, U.K.
- Sambrook, J. (2006). The Condensed Protocols from Molecular Cloning: A Laboratory Manual. Cshl Press. New York.
- Sambrook, J. and Russell, D.W. (2000). Molecular Cloning: A Laboratory Manual (3 Vol-set). 3rd Edition, CSHL Press, New York.

- Sawhney, S.K. and Singh, R. (2005). Introductory Practical Biochemistry. Narosa Publishing House, New Delhi.
- Slater, A., Scott, N.W. and Fowler, M.R. (2008). Plant Biotechnology: The Genetic Manipulation of Plants. Oxford University Press, USA.
- Wilson, K. and Walker, J. (2018). Principles and Techniques of Biochemistry and Molecular biology. 8th Edition, Cambridge University Press India Pvt. Ltd., New Delhi.

Transaction Mode: 1. Lecture

Tools
1. LMS
2. PodCasts

- 2. Demonstration
- 3. Seminar
- 4. Group discussion
- 5. Tutorial
- 6. Term papers
- 7. Assignments

Course Title: Metabolic Engineering & Synthetic Biology in Plants Course Code: BOT.571 Contact Hours: 45

L	Т	Р	Credits
3	0	0	3

Learning Outcomes

Upon successful completion of this course, the student will be able to

CLO1: The basic understanding of metabolism and its link with formation of secondary metabolites help the learner to understand the direct link in-between cellular metabolism and formation of secondary metabolites. The importance of secondary metabolites gives idea of their importance in insects and human health.

CLO2: The drawing of any network will help to canvas the same for biologically important mechanism is the leaning outcomes of network biology.

CLO3: The different synthetic biology tools and techniques used to develop products and technologies.

CLO4: The metabolic flux analysis will help to identify the targets for manipulations and further for improving values in plants.

Unit/	Content	Mapping with
Hours		CLO
I 12 hours	Cellular metabolism, Ecological significance of plant secondary metabolites; their effects on bacteria, insects and human health; Introduction to cellular and metabolic engineering. Major classes of secondary metabolites of plants, Regulation of specific pathways and secondary metabolism	CLO 1
	Compilation of different plants with different secondary metabolites.	
II 11 hours	Building networks as assemblies of simpler control schemes, Metabolic flux analysis, Metabolic control analysis, Structure and flux analysis of metabolic networks, Metabolomic techniques and informatics.	CLO 2
	Construction of any network of common practical use.	
III 12 hours	<i>E. coli</i> : appropriate hosts for metabolic engineering, modelling foundation, chemical kinetics, deterministic models, stochastic models, spatiotemporal models, noise in gene expression, bacterial circuits, bacterial communication circuits, functional synthetic systems: from modules to systems synthetic circuit design and engineering: Biobrick.BioFAB and designing software	CLO 3

	Standardization, replicability, modelling and modularisation to biological systems
IV	Production of secondary metabolites by plant cell and CLO 4
10 hours	tissue cultures. Metabolic engineering to improve the
	content of bioactive secondary metabolism with applicable
	value in medicinal plants. Engineering of crop plants with
	altered nutrient content, improved photosynthesis
	efficiency, biofuel production and enhanced lignin content
	Enlisting some current research on plant metabolic
	engineering.

Suggested readings:

- Smolke CD (2009) The Metabolic Pathway Engineering Handbook, CRC Press.
- Palsson BO (2011) Systems Biology, Cambridge University Press.
- Christina S, Lee SY, Nielsen J, Stephanopoulos G (2018) Synthetic Biology: Parts, Divees and Applications. Wiley-VCH Verlag GmbH & Co. KGaA.
- Vijai Singh (2022) New Frontiers and applications of synthetic biology, Elsevier, New Delhi.
- Aftab T, Hakeem KR (2022) Metabolic Engineering in plants. Springer Singapore,
- Sarah O'Connor (2016) Synthetic Biology and Metabolic Engineering in plants and microbes part B: Metabolism in plants.
- Verpoorte R, Alfermann AW (2000) Metabolic engineering of plant secondary metabolism , Springer

1.

Transaction Mode:

- 8. Lecture
 9. Demonstration
- 9. Demonstr 10. Seminar
- 11. Group discussion
- 12. Tutorial
- 13. Problem solving
- 14. Self-directed learning

Tools

- 5. LMS
- 6. YouTube videos
- 7. Related Swayam Courses
 - 8. Podcasts

Semester-III

L T P Credits 3 0 0 3

Course Title: Mycology and Plant Pathology Course Code: BOT. 532 Contact Hours: 45

Learning Outcomes:

CLO 1: Student will learn the overview of fungi and their morphology. **CLO2:** Student will learn the historical background and current scenario of plant pathology, and in-depth knowledge of plant pathogen interaction and defence mechanism. **CLO 3:** Get knowledge on management to reduce pathogenesis in plants.

CLO 4: Study the possible molecular mechanism involved in plant pathogen interaction.

<u>Unit/</u>	Content	Mapping
<u>Hours</u>		with CLO
<u> </u>	Classification of Fungi (Ainsworth 1973 & Alexopoulos et al.,	<u>CLO 1</u>
11 hours	1996); Vegetative structure of thallus and their range, types of	
	septa in different groups of fungi; Fungal associations: parasitic,	
	saprophytic, symbiotic and endophytic; Development of conidia;	
	Reproduction in fungi including formation of Asco and	
	Basidiocarps; Economic importance of fungi; Different factor	
	(Physical and nutrioonal) affecting germination of fungal spore.	
	Group discussion on morphology and physiology of fungi	
<u>— II</u>	Historical and developmental aspects of plant pathology, Mode	<u>CLO 2</u>
<u>11 hours</u>	of infection, role of enzymes and toxins in plant disease, Defense	
	mechanisms of plants against infection: Preexisting, induced,	
	structural and chemical defense; role of phytoalexins and other	
	phenolic compounds.	
	Group discussion on plant pathogen interaction	
III	Plant diseases management:	<u>CLO 3</u>
<u>11 hours</u>	Cultural, biological, chemical, biopesticides, breeding for	
	resistant varieties, plant quarantine, integrated pest management,	
	post-harvest pathology: Fungal deterioration of food	
	commodities, mycotoxins and health hazards, control measures	
	Assignment on different processes related to plant diseases	
	management.	
IV	Plant pathology: Molecular Perspective	<u>CLO 4</u>
<u>12 hours</u>		

Host-pathogen interactions, PR proteins, degradation of
phytoalexins, systemic resistance mechanism; application of
molecular biology to plant disease control – transgenic approach
for crop protection
Assignment and presentation on plant pathogen interaction

Suggested Readings

- Singh, K.P., Jahagirdar, S. and Sarma, B.K. eds., 2021. Emerging Trends in Plant Pathology (pp. 577-590). Springer.
- Agrios, G.N. (2005), Plant Pathology. Academic Press. San Diego, USA.
- Gullino, M.L., Albajes, R. and Nicot, P.C. eds., (2020). Integrated pest and disease management in greenhouse crops. Swizerland: Springer.
- Mehrotra, R. S. and Aggarwal, A. (2008), Plant Pathology. Tata McGraw., 846.
- Kimatu, J.N. (2018), Advances in plant pathology. BoD-Books on Demand.
- Singh, D.P. and Singh, A. (2007), Disease and Insect Resistance in Plants. Oxford & . IBH, New Delhi.
- Willey, J.M., Sherwood, L., Woolverton, C.J., 2010. Prescott's Microbiology. 8th edition, McGraw-Hill
- Webster, John and Roland, W.S., 2007, Introduction to Fungi, Cambridge University Press.
- Singh, R. S., 2008. Principles of Plant Pathology, Oxford and IBH Publishing Co. Pvt Ltd.

Web resources:

- 1. https://agritech.tnau.ac.in/crop_protection/crop_prot.html
- 2. www.india.gov.in/topics/agriculture/plant-protection
- 3. https://www.apsnet.org/Pages/default.aspx

Transaction Mode:

- 15. Lecture 17. Seminar
- 16. Demonstration

18. Group discussion 19. Tutorial

Tools

- 9. LMS 10. YouTube videos
- 11. Related Swayam Courses
- 12. Podcasts
- 20. Problem solving
- 21. Self-directed learning

Course Title: Plant-Tissue and Organ Culture

L	Т	Р	Credits
3	0	0	3

Course Code: BOT.525 Contact Hours: 45 hours

Learning Outcomes

Upon successful completion of this course, the student will be able to:

CLO 1: The history and story of Plant Tissue Culture will spark the interest of students to know much about Plant tissue Culture. The regeneration potential of plants will help to understand the importance of this phenomena in plant biotechnology.

CLO 2: The different techniques of plant tissue culture will help learner to use them for different purposes in different plants for propagation and conservation strategy.

CLO 3: The formation and utilization of artificial seeds and development of virus free plants will help learner to use them for conservation strategies.

CLO 4: The development of transgenic, different methods and application of transgenic in crop improvement will help the learner to pay attention for its utilization in plant biotechnology for crop improvement programs.

Unit/ Hours	Content	Mapping with CLO
I	Overview: History-Cell theory/totipotency, tissue culture	CLO 1
14	methodology: sterile technique, media components, genetic	
hours	control of TC, plant growth regulators, factors affecting plant	
nours	tissue culture, Plant regeneration pathways – organogenesis and	
	somatic embryogenesis.	
	somatic emoryogenesis.	
	Enlisting all tissue culture requirements.	
II	Plant cell, tissue and organ Culturing: Cell growth, mutation	CLO 2
10	and differentiation processes in plant cultures.	
hours	organogenesis/somatic embryogenesis, Endosperm culture and	
	triploid production; Anther and pollen culture, and production of	
	haploid and doubled haploid plants; Callus culture; Protoplast	
	culture and fusion, Somatic hybrids; Organelle transfer and	
	cybrids.	
	Demonstration of culture of root, organ and callus culture.	
III	Conservation techniques: In-vitro fertilization for production of	CLO 3
11	novel hybrids; Micropropagation, Artificial seed and bioreactor	
hours	technology, Somaclonal variation, In Vitro selection, Disease	
	elimination,-In-vitro mutagenesis and mutant selection;	
	Preservation of plant germplasm in-vitro, Genetic fidelity of	
	culture systems and common problems.	
	Demonstration of in-vitro fertilization and micropropagation,	
	Cryopreservation.	

IV	Plant cell cultures for plant transformation: Agrobacterium	CLO 4
0	cocultivation, Direct DNA uptake, Chloroplast transformation.	
hours	Transgene analysis, Silencing and targeting; CRISPR-Cas9 and	
	other genome editing tools. Marker-free and novel selection	
	strategies, Societal issues in plant biotech	
	Drawing of plant transformation method and t DNA insertion.	

Suggested Reading:

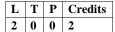
- Razdan MK (2019) Introduction to Plant Tissue Culture, 3Ed, Oxford & IBH Publishing, ISBN: 9788120417939
- Pullaiah E, Rao T, Subba MV, Sreedevi S (2017) Plant Tissue Culture: Theory and Practical's 2nd, Scientific Publishers, ISBN: 9386347350
- Yadav M, Tripathi MK (2022) Plant Tissue Culture: Concepts and Techniques, Narendra Publishing House, B09RJM1H33
- Philip R (2022) A Handbook of Plant Tissue Culture. Legare Stree Press, ISBN: 1015750397.
- Pistelli L & Danova K (2023) Plant Tissue Culture and Secondary Metabolites Production. MDPI AG Publisher, 3036567860

Transaction Mode:

- 1. Lecture
- 2. Demonstration
- 3. Seminar
- 4. Group Discussion
- 5. Term paper
- 6. Assignment

Tools: 1. LMS 2. Podcasts

Value Added Course



Course Title: Critical Thinking and Soft Skills (Value Added Course) Course Code: BOT.561 Contact Hours: 30 Note: This course is offered at the university level.

Learning Outcome

Upon successful completion of this course, the student will be able to:

CLO 1: A thorough introduction to critical thinking including cognitive biases, logical fallacies and psychological effects

CLO 2: A thorough introduction to philosophy of science

CLO 3: To learn about hallmarks of scientific method and scientific thinking

CLO 4: A thorough introduction to soft skills

Unit/ Hours	Content	Mapping with CLO
Ι	Overview of Critical Thinking: Cognitive Biases, Logical	CLO 1
8 hours	fallacies, Mental Heuristics, Psychological Effects, Mental	
	Models, Cultural Biases	
	Cognitive Biases Visual Guide	
II	Philosophy of Science: An overview of philosophy, philosophy of	CLO 2
7 hours	science, Karl Popper and Falsification, Thomas Kuhn and	
	Paradigm Shift, Russel's Teapot, Philosophical burden-of-proof,	
	Philosophical Razor, Philosophical thought experiments including	
	Trolley Problem and Ship of Theseus	
	Case study: Pseudoscience	
III	The Scientific Method and Scientific Thinking: Hallmarks of	CLO 3
7 hours	scientific method, Rationalism, Objectivism, Skepticism,	
	Neutrality, Postmodernism, Misinformation, Disinformation, Non	
	Overlapping Magisteria (NOMA)	
	Case study: Neutrality vs Objectivity in Journalism	
IV	Soft skills: Emotional and Social Intelligence, Empathy, Active	CLO 4
8 hours	Listening, Inter-cultural communication, High and Low context	
	cultures, Cultural relativism, Types of communication, Non-verbal	
	cues, Time Management and personal productivity, Personality	
	types and personality tests, Leadership, Problem Solving and	
	Decision Making, Work ethics, Public speaking, Technical writing.	
	Attempt free online personality test to identify individual	
	personality type	

Suggested Reading:

- 1. Bast, F (2022). Life Skills: Manual of Critical Thinking and Soft Skills. White Falcon
- 2. Popper, K. (2005). The logic of scientific discovery. Routledge.
- 3. Kuhn, T. S. (2012). The structure of scientific revolutions. University of Chicago press.
- 4. Pinker, S. (2018). Enlightenment now: The case for reason, science, humanism, and progress. Penguin.
- 5. Sardar, Z. (2015). Introducing philosophy of science: A graphic guide. Icon Books Ltd
- 6. Tulgan, B. (2015). Bridging the soft skills gap: How to teach the missing basics to todays young talent. John Wiley & Sons.
- 7. Web references

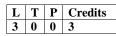
Royal Society's Visual Guide to Cognitive Biases accessible at: https://www.scribd.com/document/253916350/Cognitive-Biases-a-Visual-Study-Guide-by-the-Royal-Society-of-Account-Planning-VERSION-1

Transaction Mode:

- 1. Lecture
- 2. Demonstration
- 3. Seminar
- 4. Group discussion
- 5. Tutorial
- 6. Problem solving
- 7. Self-directed learning

Tools

- 1. LMS
- YouTube videos
- 3. Related Swayam Courses
- 5. Related Swayam
- 4. Podcasts



Course Title: Research Methodology Course Code: BOT.519 Contact Hours: 45 Hrs.

Learning Outcomes

Upon successful completion of this course, the student will be able to:

CLO 1: Learner will be aware of the basis of research, the formulation of hypothesis, points need to be taken care before acceptance or rejection of hypothesis and basic rules of research including ethics, plagiarism and how to avoid bad science and data manipulations and know the skill to avoid plagiarism in scientific writing.

CLO 2: The students will be enabled to write any scientific document including poster presentation and dissertation.

CLO 3: Learners learn how to use scientific databases and also learn about various search engines related to scientific literature, basic library tools.

CLO 4: Learners can understand the IPR for any future use.

Unit/	Content	Mapping
Hours	with CLO	
Ι	General principles of research: Meaning and importance of	CL01
12 hours	research, critical thinking, formulating hypothesis and	
	development of research plan, Research design, Sampling errors	
	and appropriate methods, Ethics, Plagiarism, Data Manipulation,	
	Bad Science,	
	Formulation of hypothesis and research design	
II	Technical writing: Key elements of review of literature,	CLO2
11 hours	interpretation of results and discussion sections. Scientific	
	writing that includes the way of writing Synopsis, research	
	paper, poster preparation and presentation, and dissertation.	
	Paper writing and poster preparation	
III	Web-based literature search engines: Introduction to web	CLO3
11 hours	sciences, google scholar and PubMed, impact factor metrics,	
	reviewing process of journals, list of good publications houses	
	and their contributions in plant sciences. A few examples of	
	good journal with their scope and significant in plant sciences.	
	Library: Classification system (Colon, Dewey & others).	
	Curation of research article and assessing the quality of papers	

IV	Intellectual Property Rights	CLO4
11 hours	General introduction to intellectual property rights, patent,	
	trademarks, domain names and geographical indications.	
	_Stories of a few examples of IPR related issues	

Suggested Reading:


- Banerjee S (2021), Research Methodology for Natural Sciences, IISC Press, ISBN: 8194835178
- Arumugam N (2015). Research Methodology for Life Sciences. Saras publications (p) Ltd. ISBN: 9384826790
- Jain R.K. (2021). Research Methodology: Methods and Techniques, 5th Edition. Vayu Education of India. ISBN: 9391054978.
- 4. Kothari, C.R. & Garg G (2021). Research methodology. New Age International (p) Limited. New Delhi.
- 5. Standard /Reputed Journal authors' instructions.

Transaction Mode:

- 1. Lecture
- 2. Demonstration
- 3. Group Discussion
- 4. Tutorial
- 5. Flip flop teaching
- 6. Assignments

Tools 1. LMS 2. Podcasts

Course Title: Botany Lab III Course Code: BOT.581 Contact Hrs: 60



CLO1: Learn media preparation, isolation and identification

plant pathogenic fungi and their management.

CLO2: Demonstration of media preparation, sterilization techniques and plant tissue culture activity including transgenic formation.

Course Contents:

Mycology and Plant Pathology

- Study of morphological and reproductive structures of the genera studied in theory (2 Hrs) CLO1
- Preparation of culture media (2 Hrs) CLO1
- Isolation and identification of fungi from soil and air (2 Hrs) CLO4Isolation of plant pathogens following standard techniques (3Hrs) CLO1
- Study of symptomsand causal organism for different plant diseases (3Hrs) CLO2
- In-campus and off-campus field trips to identify the diseases through symptoms in field as well as identification of causal agents by microscopic study (3Hrs) CLO2 and 3

Plant Cell, Tissue and organ culture

- Media formation: Basic media preparation and also for different purposes (4 Hrs) CLO4
- Sterilization techniques: Sterilization techniques and prevention strategies to avoid contamination in plant tissue culture room/media. (3 Hrs) CLO5
- **Inoculation:** different explants in tissue culture (2 Hrs) CLO5
- **Regeneration**: From various explants, adventitious shoot and callus culture, cell culture (3 Hrs) CLO6
- Best utilization of microscopic and photography techniques for plant tissue culture, application (3 Hrs) CLO6

Suggested Reading:

- Sherathiya H (2013) Practical Mmanual for Plant Tissue Culture: Basic Techniques of Plant Tissue Culture and Molecular Biology. Grin Verlag Publihser, 3656549052
- Agrios, G.N. (2005), *Plant Pathology*. Academic Press. San Diego, USA.
- Mehrotra, R. S. and Aggarwal, A. (2008), Plant Pathology. Tata McGraw., 846.
- Dhingra, O.D. and Sinclair, J.B., 2017. Basic plant pathology methods. CRC press.
- Singh, R.S. (2002), *Introduction to Principles of Plant Pathology*. Oxford & IBH, New Delhi.

Transaction Mode: Demonstrations, Practical performance, Numerical problem solving, Practical with real specimens, Problem solving, and Group discussion, You Tube videos, podcast.

Evaluation Criteria: Total Marks - 100,

• End semester exam (50 marks), Continuous assessment (30 marks), Lab record (10 marks), Viva (10 marks).

Course Title: Entrepreneurship (Compulsory Foundation) Course Code: BOT.560



Learning Outcomes:

CLO1: This 1 credit course will introduce the students to the current state of the art of entrepreneurship with a focus on opportunities in plant sciences and plant biotechnology. CLO2: To familiarize with various management strategies and ways to foster innovation in start-up ecosystem.

Unit/	Content	Mapping with
Hours		CLO
Ι	Introduction to entrepreneur and entrepreneurship;	CLO1 & CLO2
3 hours	Characteristics of an entrepreneur; Characteristics of	
	entrepreneurship; entrepreneurial traits and skills; innovation and entrepreneurship; Types of entrepreneurial ventures;	
	enterprise and society in Indian context; Importance of women entrepreneurship	
II	Promotion of a venture – Why to start a small business; How	CLO1 & CLO2
4 hours	to start a small business; opportunity analysis, external	
	environmental analysis, legal requirements for establishing a	
	new unit, raising of funds, and establishing the venture -	
	Project report preparation – format for a preliminary project report, format for a detailed/final project report	
III	Scopes in botany, Industries in plant sciences and plant	CLO1 & CLO2
5 hours	biotechnology, mentoring and internship, professional	
	networking, blue economy and scopes in marine botany, Non-	
	Governmental Organizations and Private Sectors, Eco-tourism, Social entrepreneurship	
IV	Start-up ideas and surveys of existing start-ups, Preparing	CLO1 & CLO2
3 hours	Project Proposal for a new start-up- Feasibility report;	
	Planning, resource mobilization and implementation, Business	
	Incubators, Cloud funding, Venture capital financing and angel	
	investing Group discussion on start-up ideas	

Suggested Readings:

- Kahan, D. (2013). Entrepreneurship in farming. *Farm management extension guide*, (5).
- Pauli, G. A. (2010). *The blue economy: 10 years, 100 innovations, 100 million jobs.* Paradigm publications.
- Smith-Godfrey, S. (2016). Defining the blue economy. *Maritime affairs: Journal of the national maritime foundation of India*, *12*(1), 58-64.
- Romanelli, E. (1989). Environments and strategies of organization start-up: Effects on early survival. *Administrative Science Quarterly*, 369-387.
- Hitt, M. A., Ireland, R. D., Camp, S. M., & Sexton, D. L. (2001). Strategic entrepreneurship: Entrepreneurial strategies for wealth creation. *Strategic* management journal, 22(6-7), 479-491.

Course Title: Dissertation I (Skill-based). Course Code: BOT.600

L	Т	Р	Credits
0	0	8	4

Learning outcomes

- Investigate various aspects related to thrust areas of research in botany.
- Generate interest in emerging areas of research in botany.
- Analyse the literature and bring forward the research gaps and propose hypotheses and tentative solutions.

Dissertation supervisor would be allocated at the start of the semester and entire dissertation would be undertaken in discussion with the supervisor. At the end of the semester the student has to prepare a research proposal/synopsis as per the university guidelines. Upon submission of the synopsis, the research proposal shall be evaluated based on a presentation of review of literature, research gap, objective, methodology and PERT Chart for the next semester for sections of experimental work and compilation of dissertation.

(Tutorial/Remedial)

L	Т	Р	Credits
0	2	0	0

Course Title: Individualized Education Plan Contact hours: 30

Learning Outcomes:

The student would be able to

CLO1: To understand the concepts better, absorb and assimilate the content related to courses in the respective semester.

Remedial classes will be taken to cater the learning needs of all the learners. Objective of this class is to facilitate the students to understand the concepts better, absorb and assimilate the content more effectively during extra hours.

Discipline Elective Courses: Opt any one

L	Т	Р	Credits
3	0	0	3

Course Title: Recombinant DNA Technology Course Code: BOT.551

Learning Outcomes

Upon successful completion of this course, the student will be able to:

CLO 1: Learn the basics of Genetic Engineering and understanding of various molecular tools needed for DNA manipulations.

CLO 2: Enhance the understanding of various DNA manipulating tools and practical applications of different DNA modifying enzymes.

CLO 3: Get knowledge about different processes involved in preparing DNA libraries and their application in gene and protein isolation.

CLO 4: Demonstrate the role various cloning technologies and their application in agriculture and medicines.

Unit/ Hours	Content	Mapping with CLO
I Plasmid biology: Structural and functional organization 12 hours plasmids, Plasmid replication, stringent and relaxed plasmids, Incompatibility of plasmid maintenance. Biolog of bacteriophage: lambda phage as a natural <i>in vivo</i> vector <i>in vitro</i> construction of lambda vector, classes of vectors at their use.		CLO 1
	Construction of own plasmid sequence on addgene.org database server, quick search of plasmid database on Harvard medical school plasmid database. Searching for various plasmids in the different companies catalogues available in the lab.	
II Enzymes in genetic engineering: DNA polymerase, Polynucleotide kinase, T4 DNA ligase, Nick translation system, Terminal deoxynucleotidy1 transferase, Reverse transcriptase, Restriction endonucleases Type I & II. Searching BRENDA database for various enzymes, companies catalogue for various enzymes used in the day-to-day experiments.		CLO 2
III 13 hours	Cloning vectors and sequencing technologies: Types of cloning vectors viz. plasmids, cosmids, ssDNA Phages, Yeast cloning vectors, animal viruses, Ti plasmids and Cauliflower Mosaic Virus. Cloning and subcloning strategies: Preparation of competent cell-Transformation, transfection – recombinant selection and screening; Isolation of genomic and nuclear DNA: DNA restriction and restriction fragment analysis, Genomic DNA and cDNA library, cDNA synthesis strategies – Linkers – Adapters – Homopolymer tailing, Making genomic and cDNA libraries in plasmids and phages, PCR product cloning (TA cloning),	CLO 3

	Cloning strategies in yeast, <i>Escherichia coli</i> and <i>Bacillus subtilis</i> . <i>DNA</i> Sequencing by chemical, enzymatic and big- bye terminator methods. Sequencing by Synthesis (NGS) (Chemistry and different platforms)	
	Construction of own plasmid sequence on addgene.org database server, quick search of plasmid database on Harvard medical school plasmid database. companies catalogues for various cloning vectors used in the day to day experiments.	
IV 11 hours	Selection of rDNA clones and their expression products: Direct and indirect methods, Drug resistance, Gene inactivation, DNA hybridization, colony hybridization and in-situ hybridization (Southern, Northern and Dot blots and immunological techniques Western blotting). Gene modification & application of recombinant DNA technology: Mutagenesis – Deletion mutagenesis, Oligonucleotide derived mutagenesis, Site directed mutagenesis – Its applications; Applications of rDNA technology in diagnostics; Pathogenesis; Genetic diversity; Therapeutic Proteins-Vaccines, Molecular probes (Production, labelling and uses).	CLO 4

Suggested Reading:

- Brown, T.A. (2020), Gene Cloning and DNA analysis. John Wiley & Sons.
- Jocelyn, E.K., Elliott, S.G. and Stephen, T.K. (2018), *Lewin's Genes XII*. Jones and Bartlett Publishers, LLC.
- Primrose, S.B., Twyman, R.M and Old, R.W., (2006). *Principles of Gene manipulations*. Blackwell Science.
- Web resources: https://www.addgene.org/vector-database/ https://plasmid.med.harvard.edu/PLASMID/ https://www.brenda-enzymes.org/

Transaction Mode:

- 1. Lecture
- 2. Demonstration
- 3. Seminar
- 4. Group discussion
- 5. Tutorial
- 6. Problem solving
- 7. Self-directed learning
- Tools
 - 1. Power point Presentations
 - 2. YouTube videos
 - 3. Podcasts

Course Title: Molecular Stress Physiology Course Code: BOT.555 Contact Hrs: 45

L	Т	Р	Credits
3	0	0	3

Learning outcome

Upon successful completion of this course, the students will be able:

CLO1: To learn about various environmental factors involved in normal growth and development of plants and how plants cope up under adverse conditions.

CLO2: To understand the significance of stresses in plants

CLO3: To develop knowledge about signaling pathways and tolerance during stress conditions. CLO4: To perform the strategies to improve plant stress tolerance is assessment of tolerance capacity.

Unit/	Content	Mapping with		
Hours		CLO		
Ι	Environmental Stresses and stress factors: Definition,	CLO1		
12 hours	Significance, Types, Stress- as perceived by plants. Responses			
	of plants towards biotic factors: Choice between fight or			
	flight, acquired vs induced tolerance, Plant defense system,			
	Genetic basis, understanding R genes, Systemic plant defense			
	responses.			
	Group discussion/ assignment and flip class			
II	Responses towards abiotic factors: Stresses involving water	CLO2		
13 hours	deficit, High and low temperature stress, Salinity stress,			
	Drought stress, Anoxia and Heavy metal stress, Role of			
	osmotic adjustments towards tolerance, understanding of			
	genetic basis.			
	Group discussion/assignment and flip class		_	
III	Signaling under stress conditions: Perception, Transduction	CLO3		
10 hours	and response trigger, Induction of specific gene expression,			
	Stress proteins, Convergence and divergence of signaling			
	pathways, ABA as stress hormone, ABA the phenomenon of			
	cross adaptation. Post translational modification and other			
	hormones			
117	Group discussion/ assignment and flip class	CL O4	-	
IV	Genetic engineering and production of plants for improved stress tolerance: Different Physiological approach, Mutant	CLO4		
10 hours	approach, Wild resource approach, Contrasting from sub -		FOI	rmatted: Font: Not Bold, Complex Script Font: Not Bo
	relative approach, Getting clue from sub lethal stress			
	application, Success of plant breeding vs modern genetic			
	modifications, Raising of stress tolerant genotypes through			
	genetic engineering. High throughput analysis techniques in			
	stress biology			
	Group discussion/ assignment and flip class			

Suggested Reading:

I

• Taiz, L., Zeiger, E. Mollar, I. M. and Murphy, A. (2015). *Plant physiology and Development*, 6th edition. Sinauer Associates Inc., USA.

- Buchanan B. (2014). *Biochemistry and Molecular Biology of Plants*. American Society of Plant Physiologists, USA.
- Hopkins, W.G. and Hüner, N.P.A. (2004). *Introduction to plant physiology*. J. Wiley, USA.
- Orcutt, D.M. and <u>Nilsen</u>, E.T. (2000). *Physiology of Plants Under stress*. J. Wiley, USA.
- Galun, E. and Breiman. (1997). *Transgenic Plants*. World scientific Publishing, Chennai, India.
- Hopkins, W.G. (2007). Plant Biotechnology. Infobase Publications Inc.. USA.
- Chrispeels, M.J. and Sadava, D.E. (2002). *Plant, Genes and Crop Biotechnology*. American Society of Plant Biologists, USA.

Transaction Mode:

Lecture
 Demonstration
 Seminar

Tools

- 1. Power point Presentations
- 2. YouTube videos
- 3. Podcasts

- Group discussion
 Tutorial
- 6. Problem solving
- 7. Self-directed learning

Formatted: Normal

Semester-IV

Course Title: Dissertation II Course Code: BOT.601

L	Т	Р	Credits
0	0	40	20

Learning Outcome

The student would be able to

- Understand the lacunas in the methodology to experimentation.
- Independently plan and execute experiments in the laboratory set-up
- A field study tour may also be conducted to enrich execution of exploration-based research.
- Analyze and interpret the results obtained through different experiments.
- Apply their expertise and specific skills in the frontier area of research.

As per the defined objectives in the research proposal/synopsis, the student would carry out his experimentation to achieve these goals. The student would get experiments evaluated by the supervisor regularly, wherein the progress of the student would be evaluated. Upon achieving the objectives of the synopsis, the dissertation would be prepared as per the university guidelines for M.Sc. Dissertation in consultation with the supervisor. Dissertation would be verified for plagiarism and submitted for evaluation by committee.